

We've enhanced our Barn Door Collection with the new Barn Door Specification

## Introducing the STILEChoice® **Barn Door Specification**

Ithough you can order any of our barn door designs using standard specifications, STILEChoice® now offers our new Barn Door specification. This new specification compliments the large Barn Doors people desire today.

## Here's how it works:

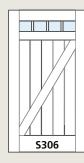
We can make a door in any size you need, so you can order a door that properly fits your opening. Depending on your casing width, you would likely want to order a Barn Door 6" wider and 3" taller

than your finished opening. Using the Barn Door Specification, the door — when viewed from the opposite side, in the closed position—the stiles and rails will look normal and proportional, rather than too narrow.




STILEChoice® Barn Door Specification as viewed from the opposite side.

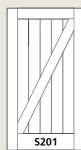









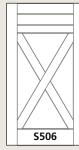







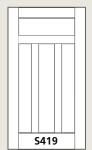
This is a small














are profile **B80 STILEChoice®** 

900 series doors

are profile **B47** 

Flat panel doors shown are profile









Send us a sketch and we'll make it!

We offer Barn Doors in nearly any size. You can get exactly what you need to match your project.

- **Barn Door Specification**
- Stiles and Top Rail: 73/8"

Lock Rail: 73/8"

Cross Rails: 5 7/8"

Bottom Rail: 11½"

by IHS Door Company

1505 North 8th Street Superior, WI 54880 715-392-8102 main • 715-392-8128 Fax • sales@ihsdoor.com • ihsdoor.com Our doors are proudly manufactured in the U.S. **DISTRIBUTED BY:**